RF Single Color Wall Mounted Controller

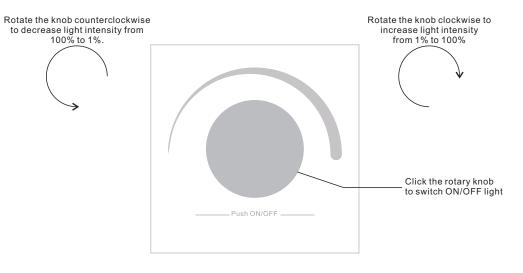
09.2836D.04221

Product Data

) 🎯	E	F©	
-----	---	----	--

Important: Read All Instructions Prior to Installation

Function introduction



Front side

Output Signal	RF signal	
Power Supply	3V(CR2032)	
Power consumption	10 mA	
Operating temperature	0-40°C	
Relative humidity	8% to 80%	
Dimensions	86x86x41.6mm	

· Rotation sensitive

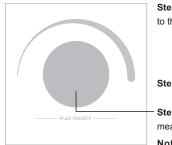
- Glass interface(white & black)
- · Compatible with all universal series RF receivers
- Radio frequency: 868/869.5/434MHz
- · Control single color
- · Control 1 zone of RF receiver
- Waterproof grade: Ip20

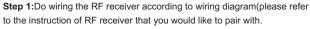
Safety & Warnings

• DO NOT install with power applied to device.

• DO NOT expose the device to moisture.

Pair with RF receiver



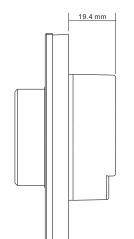


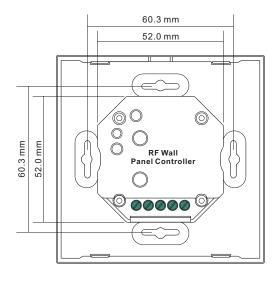


Step 2:Click the "Learning Key" button on RF receiver to set it into pairing status

Step 3:Rotate or click the knob, LED lights connected with the RF receiver flicker once means the receiver is paired with the remote successfully.

Note: one receiver can be paired with max 8 remote controls.





Installation

